

3.5x2.8mm SURFACE MOUNT LED LAMP

Part Number: KA-3528YS Yellow

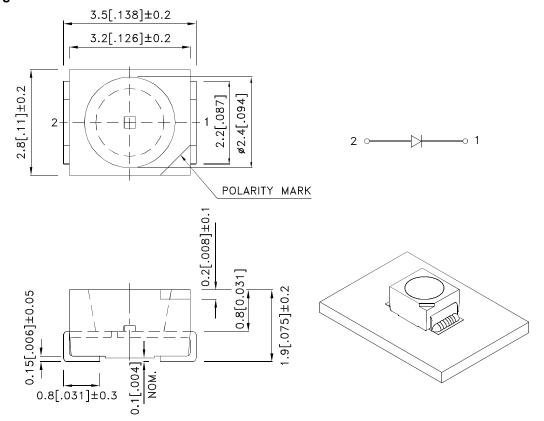
Features

- Single color.
- Suitable for all SMT assembly and solder process.
- Available on tape and reel.
- Ideal for backlighting.
- Package: 1500pcs / reel.
- Moisture sensitivity level : level 3.
- RoHS compliant.

Description

The Yellow source color devices are made with Gallium Arsenide Phosphide on Gallium Phosphide Yellow Light Emitting Diode.

Package Dimensions



SPEC NO: DSAK9860

APPROVED: WYNEC

- 1. All dimensions are in millimeters (inches).
- 2. Tolerance is $\pm 0.25(0.01")$ unless otherwise noted.
- The specifications, characteristics and technical data described in the datasheet are subject to change without prior notice.
 The device has a single mounting surface. The device must be mounted according to the specifications.

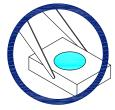
REV NO: V.3 DATE: JAN/21/2011 PAGE: 1 OF 6 **CHECKED: Allen Liu** DRAWN: C.H.HAN ERP: 1201006805

Handling Precautions

Compare to epoxy encapsulant that is hard and brittle, silicone is softer and flexible. Although its characteristic significantly reduces thermal stress, it is more susceptible to damage by external mechanical force.

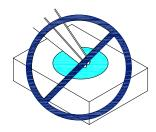
As a result, special handling precautions need to be observed during assembly using silicone encapsulated LED products. Failure to comply might lead to damage and premature failure of the LED.

1. Handle the component along the side surfaces by using forceps or appropriate tools.



2. Do not directly touch or handle the silicone lens surface. It may damage the internal circuitry.

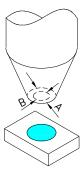




3. Do not stack together assembled PCBs containing exposed LEDs. Impact may scratch the silicone lens or damage the internal circuitry.



- 4.1. The outer diameter of the SMD pickup nozzle should not exceed the size of the LED to prevent air leaks. The inner diameter of the nozzle should be as large as possible.
- 4.2. A pliable material is suggested for the nozzle tip to avoid scratching or damaging the LED surface during pickup.
- 4.3. The dimensions of the component must be accurately programmed in the pick-and-place machine to insure precise pickup and avoid damage during production.



5. As silicone encapsulation is permeable to gases, some corrosive substances such as H_2S might corrode silver plating of leadframe. Special care should be taken if an LED with silicone encapsulation is to be used near such substances.

 SPEC NO: DSAK9860
 REV NO: V.3
 DATE: JAN/21/2011
 PAGE: 2 OF 6

 APPROVED: WYNEC
 CHECKED: Allen Liu
 DRAWN: C.H.HAN
 ERP: 1201006805

Selection Guide

Part No.	Dice	Lens Type	lv (mcd) [2] @ 20mA		Viewing Angle [1]
		,	Min.	Тур.	201/2
KA-3528YS	Yellow (GaAsP/GaP)	Water Clear	10	20	120°

- 1. θ1/2 is the angle from optical centerline where the luminous intensity is 1/2 of the optical peak value. 2. Luminous intensity/ luminous Flux: +/-15%.

Electrical / Optical Characteristics at TA=25°C

Symbol	Parameter	Device	Тур.	Max.	Units	Test Conditions
λpeak	Peak Wavelength	Yellow	590		nm	IF=20mA
λD [1]	Dominant Wavelength	Yellow	588		nm	IF=20mA
Δλ1/2	Spectral Line Half-width	Yellow	35		nm	IF=20mA
С	Capacitance	Yellow	20		pF	VF=0V;f=1MHz
VF [2]	Forward Voltage	Yellow	2.1	2.5	V	I==20mA
lR	Reverse Current	Yellow		10	uA	V _R =5V

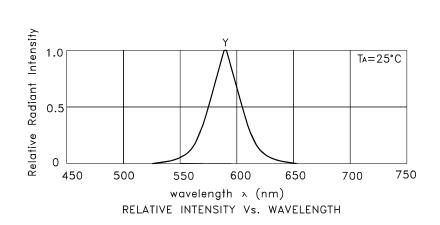
- 1.Wavelength: +/-1nm. 2. Forward Voltage: +/-0.1V.

Absolute Maximum Ratings at TA=25°C

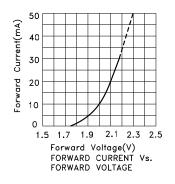
Parameter	Yellow	Units		
Power dissipation	75	mW		
DC Forward Current	30	mA		
Peak Forward Current [1]	140	mA		
Reverse Voltage	5	V		
Operating Temperature	-40°C To +85°C			
Storage Temperature	-40°C To +85°C			

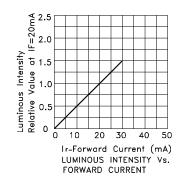
1. 1/10 Duty Cycle, 0.1ms Pulse Width.

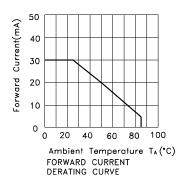
SPEC NO: DSAK9860 REV NO: V.3 DATE: JAN/21/2011 PAGE: 3 OF 6 APPROVED: WYNEC **CHECKED: Allen Liu** DRAWN: C.H.HAN ERP: 1201006805

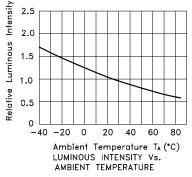


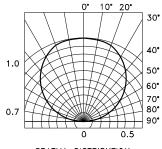
Yellow KA-3528YS











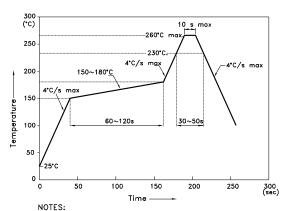
SPATIAL DISTRIBUTION

SPEC NO: DSAK9860 REV NO: V.3 DATE: JAN/21/2011 PAGE: 4 OF 6
APPROVED: WYNEC CHECKED: Allen Liu DRAWN: C.H.HAN ERP: 1201006805

KA-3528YS

Reflow soldering is recommended and the soldering profile is shown below. Other soldering methods are not recommended as they might cause damage to the product.

Reflow Soldering Profile For Lead-free SMT Process.



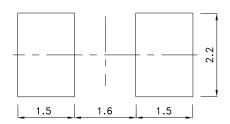
- NOTES:

 1.We recommend the reflow temperature 245°C(+/-5°C). The maximum soldering temperature should be limited to 260°C.

 2.Don't cause stress to the epoxy resin while it is exposed to high temperature.

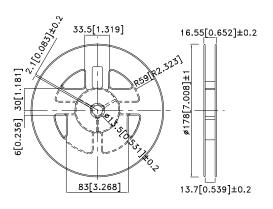
 3.Number of reflow process shall be 2 times or less.

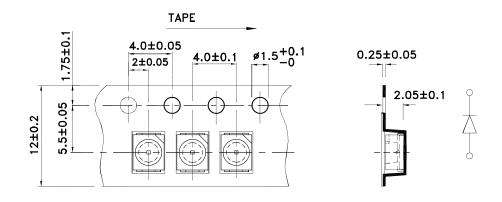
Recommended Soldering Pattern (Units: mm; Tolerance: ± 0.1)



Tape Dimensions (Units : mm)

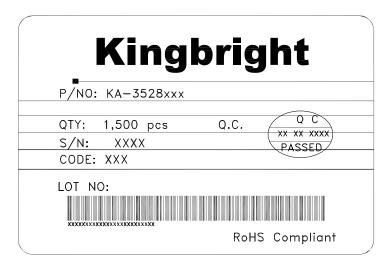
Reel Dimension





SPEC NO: DSAK9860 **REV NO: V.3 DATE: JAN/21/2011** PAGE: 5 OF 6 APPROVED: WYNEC **CHECKED: Allen Liu** DRAWN: C.H.HAN ERP: 1201006805

PACKING & LABEL SPECIFICATIONS KA-3528YS USER DIRECTION OF FEED LABEL LABEL 1,500PCS / REEL 1 REEL / BAG OUTSIDE OUTSIDE LABEL LABEL **Kingbright** Kingbright 30K / 56# BOX 15K / 55# BOX



SPEC NO: DSAK9860 APPROVED: WYNEC REV NO: V.3 CHECKED: Allen Liu DATE: JAN/21/2011 DRAWN: C.H.HAN PAGE: 6 OF 6 ERP: 1201006805