# **RM50N** miniature relays



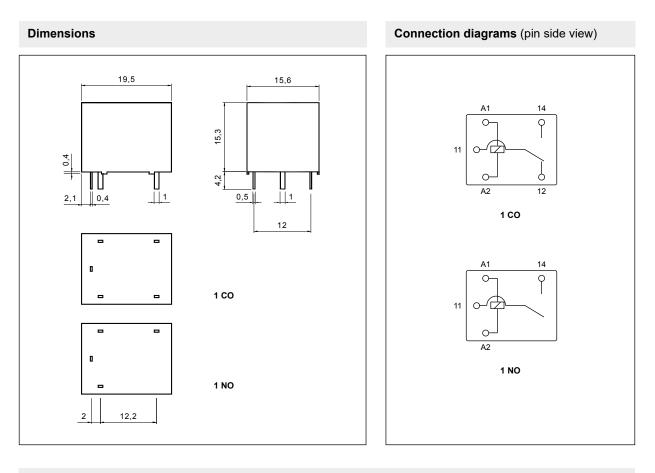
- DC coils of up to 48 V DC, low coil power 0,36 W • For PCB
- Small dimensions, light weight
- · Applications: for household electrical appliance, automation control, telecommunication devices, machinery electrical equipment
- Recognitions, certifications, directives: RoHS, CNUs [][[

### Contact data

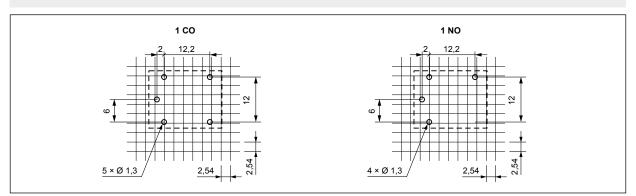
Number and type of contacts	1 CO, 1 NO			
Contact material	AgSnO₂, AgCdO ❶			
Max. switching voltage AC	277 V			
DC	110 V			
Min. switching voltage	5 V			
Rated load AC1	6 A / 250 V AC			
	12 A / 125 V AC			
DC1	12 A / 28 V DC			
Motor load acc. to UL 508	1/3 HP 250 V AC, single-phase motor			
Min. switching current	15 mA			
Rated current	12 A			
Max. breaking capacity AC1	1 500 VA			
Contact resistance	≤ 100 mΩ			
Coil data				
Rated voltage DC	5, 9, 12, 24, 48 V			
Must release voltage	DC: ≥ 0,1 U <sub>n</sub>			
Operating range of supply voltage	see Table 1			
Rated power consumption DC	0,36 W			
Insulation according to EN 60664-1				
Insulation resistance	250 MΩ 500 V DC, 60 s			
Dielectric strength				
<ul> <li>between coil and contacts</li> </ul>	1 500 V AC type of insulation: basic			
contact clearance	750 V AC type of clearance: micro-disconnection			
Contact - coil distance				
clearance	≥ 1,9 mm			
• creepage	≥ 1,9 mm			
General data				
Operating / release time (typical values)	10 ms / 5 ms			
Electrical life (number of cycles)				
resistive AC1 360 cycles/hour	10 <sup>5</sup> 6 A, 250 V AC			
	10 <sup>5</sup> 12 A, 125 V AC (UL)			
resistive DC1 360 cycles/hour	10 <sup>5</sup> 12 A, 28 V DC (UL)			
Mechanical life 18 000 cycles/hour	10 <sup>7</sup>			
Dimensions (L x W x H)	19,5 x 15,6 x 15,3 mm			
Weight	9,5 g			
Ambient temperature				
(non-condensation and/or icing) • operating	-55+85 °C			
Cover protection category	IP 67 EN 60529			
Environmental protection	RTIII EN 61810-7			
Shock resistance	10 g			
Vibration resistance	1,5 mm DA (constant amplitude) 1055 Hz			
Solder bath temperature	max. 260 °C			
Soldering time	max. 5 s			

The data in bold type relate to the standard versions of the relays. • AgCdO contact material in electrical contacts is only for use in electrical and electronic equipment (EEE) in compliance with directive RoHS2 2011/65/EU in restricted categories of EEE covered by this directive. Relpol S.A. is not responsible for usage relays with AgCdO contact material in categories of EEE where it is prohibited by the directive RoHS2 2011/65/EU.

# RM50N miniature relays



### Pinout (solder side view)



### Mounting

Relays **RM50N** are designed for direct PCB mounting.



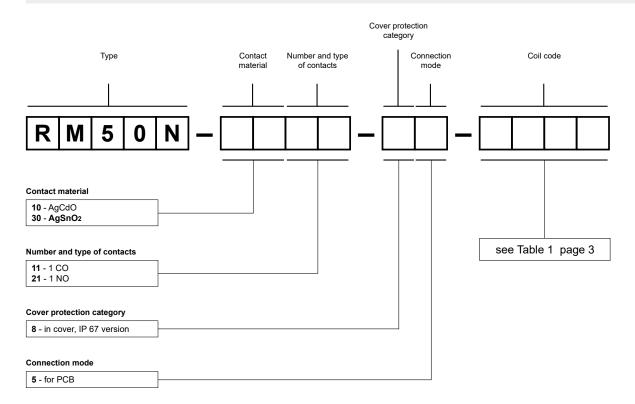
## RM50N miniature relays

### Coil data - DC voltage version

#### Table 1

Coil code Rated voltage V DC		Coil resistance at 20 °C	Acceptable resistance	Coil operating range V DC	
	Ω		min. (at 20 °C)	max. (at 20 °C)	
1005	5	70	± 10%	3,75	6,5
1009	9	225	± 10%	6,75	11,7
1012	12	400	± 10%	9,00	15,6
1024	24	1 600	± 10%	18,00	31,2
1048	48	6 400	± 10%	36,00	62,4

### **Ordering codes**



Examples of ordering codes:

RM50N-3011-85-1012

relay RM50N, for PCB, one changeover contact, contact material AgSnO2, coil voltage 12 V DC, in cover IP 67

RM50N-1021-85-1024

relay **RM50N**, for PCB, one normally open contact, contact material AgCdO, coil voltage 24 V DC, in cover IP 67

#### PRECAUTIONS:

1. Ensure that the parameters of the product described in its specification provide a safety margin for the appropriate operation of the device or system and never use the product in circumstances which exceed the parameters of the product. 2. Never touch any live parts of the device. 3. Ensure that the product has been connected correctly. An incorrect connection may cause malfunction, excessive heating or risk of fire. 4. In case of any risk of any serious material loss or death or injuries of humans or animals, the devices or systems shall be designed so to equip them with double safety system to guarantee their reliable operation.